

Data Sheet

Customer:		
Part No:	GTG-9025A-3V	
Sample No:		
Description:	BUZZER	
Item No:		

Customer				
Check	Inspection	Approval	Date	

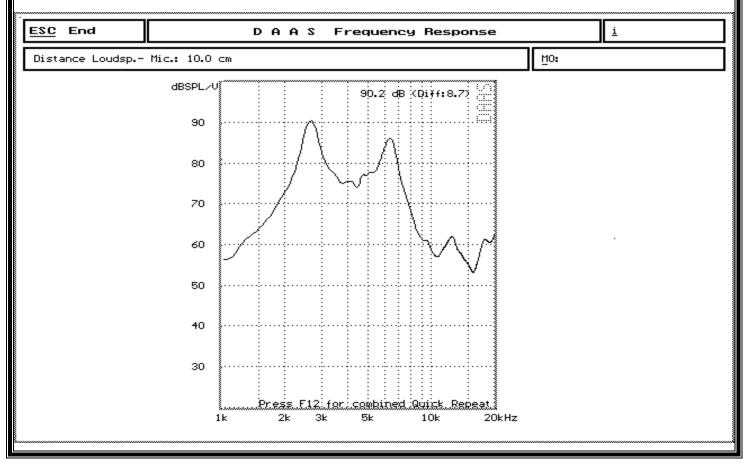


1. Electrical Characteristics

Oscillation Frequency (Hz)	2700	
Operating Voltage (Vp-p)	2. 5 ~4.5	
Rated Voltage (Vp-p)	3.6	
Current Consumption (mA/max.)	100 at Rated Voltage	
Sound Pressure Level (dB/min.)	85 at 10cm at Rated Voltage	
Coil Resistance (Ω)	16 ±3	
Operating Temperature (°C)	-30 ~ +70	
Storage Temperature (°C)	-40 ~ +85	

PS: Vp-p = 1/2duty, square wave

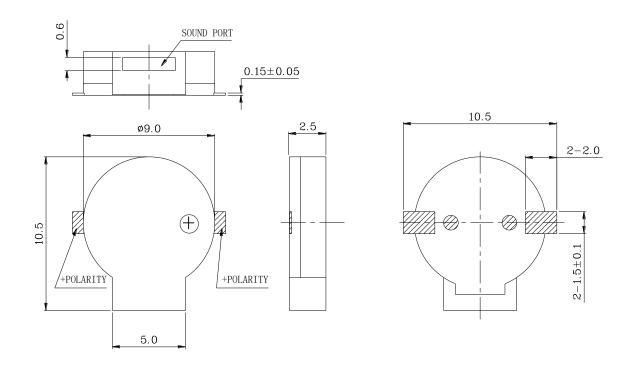
2. Typical Frequency Response Curve





3.Dimensions and Material

3-1 Shape

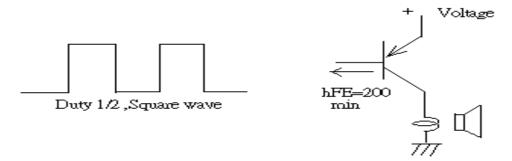


Unit: mm Tol: ± 0.3

3-2 Material

Housing	LCP plastic resin (Color : Black)
Leading Pin	Tin Plated Brass
Weight (Gram)	0.8

4.Recommend Driving Circuit



The base current Ib should high enough so that it saturates the collector current of the transistor with the CB load.



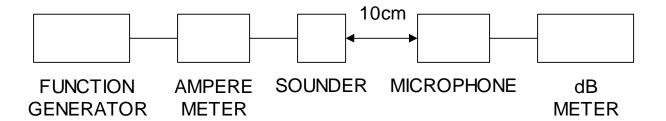
5. TESTING METHOD

· Standard Measurement conditions


Temperature:25±2 °C Humidity:45-60%

· Acoustic Characteristics

The oscillation frequency, current consumption and sound pressure are measured by the measuring instruments shown below.



In the measuring test, buzzers is placed as follows:





6. RELIABILITY

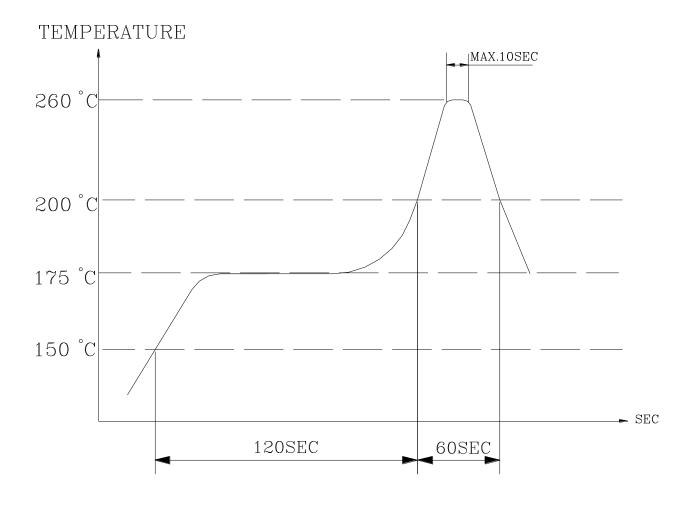
ITEMS	METHOD OF TEST AND MEASUREMENTS	PERFORMANCE
Coldness withstanding	After 98 hours of being exposed to -30 $^{\circ}$	No abnormality shall exist
	environment, should be returned to normal	
	environment for 2 hours, then re-proceed to test.	
Hotness withstanding	After 98 hours of being exposed to +80 $^{\circ}$	No abnormality shall exist
	environment, should be returned to normal	
	environment for 2 hours, then re-proceed to test.	
Humidity withstanding	After 98 hours of being exposed to 40 $^{\circ}$ C 95%RH	No abnormality shall exist
	environment in actual operation, should be	
	returned to normal environment for 2 hours, then	
	re-proceed to test.	
Durability	Testing after 1,000 hours actual continuous operation. (at standard measurement conditions)	No abnormality shall exist
Drop withstanding	A natural drop from 75cm high down to the ground.	No abnormality shall exist
Vibration withstanding	Vibration of 2,000 cycles per minute, 2mm amplitude, applied in X, Y and Z directions for 30 minutes each.	No abnormality shall exist



7. Soldering Condition

(1) Recommendable reflow soldering condition is as follows (Reflow soldering is twice)

Note: It is requested that reflow soldering should be executed after heat of product goes down to normal.



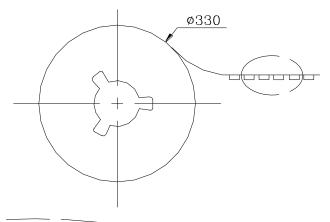
Heat resistant line (Used when heat resistant reliablity test is performed)

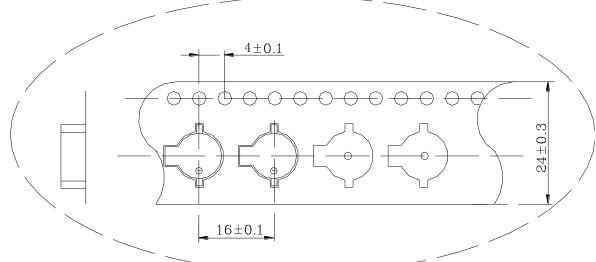
(2) Manual soldering Manual soldering temperature 350 °C within 10 sec.

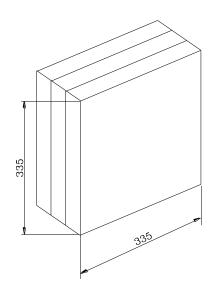


8. PACKAGE METHOD

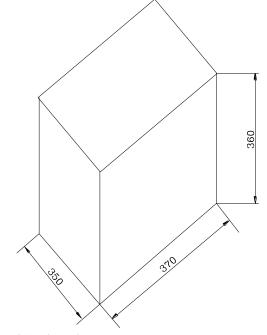
CARRIER REEL 1000 PCS BUZZER







INNER BOX 1 ROLL CARRIER REEL



CARTON BOX 10 INNER BOX 10K PCS BUZZER

Unit:mm